
# EGS+CI COLOR BY SIGHT WORD

Directions: Color the picture according to the code.

did – Light Blue do– Orange but — Yellow all — Dark Blue at – Light Green there – Pink must — Purple be — Dark Green

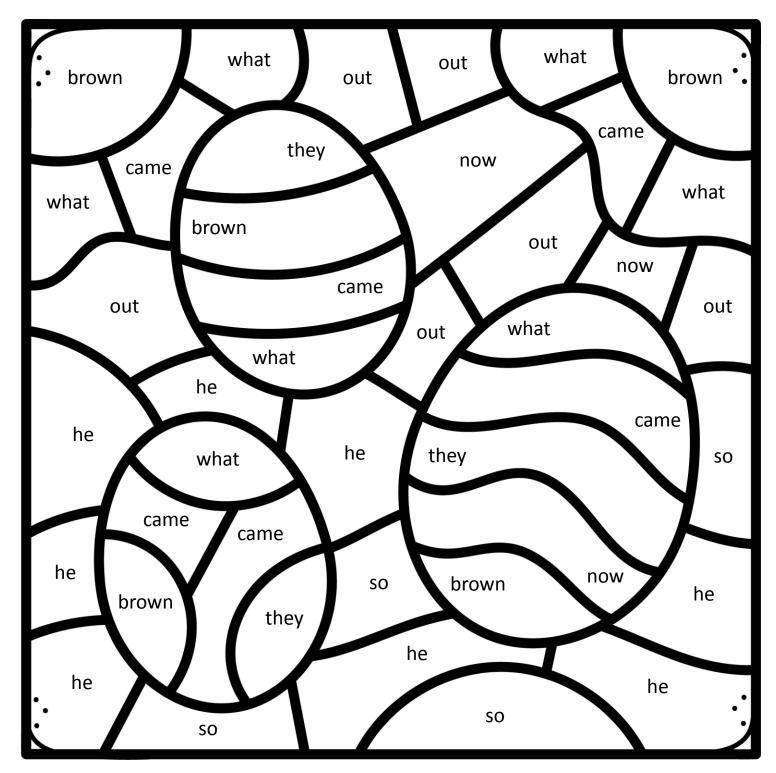


Directions: Color the picture according to the code.

brown - Yellow so - Light Green came - Pink

he – Dark Green


what - Orange now — Light Blue they — Purple out — Dark Blue



Directions: Color the picture according to the code.

black - Gray well - Purple white — Green under — Pink who — Light Blue our — Yellow

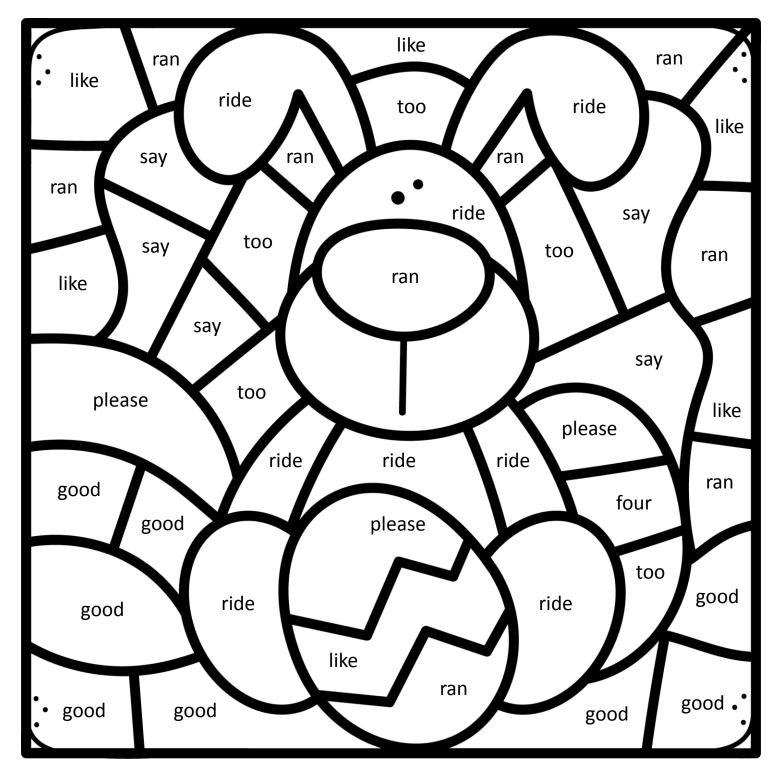
pretty- Orange eat - Dark Blue



Directions: Color the picture according to the code.

ran – Pink Iike – Orange too — Light Blue ride — Gray

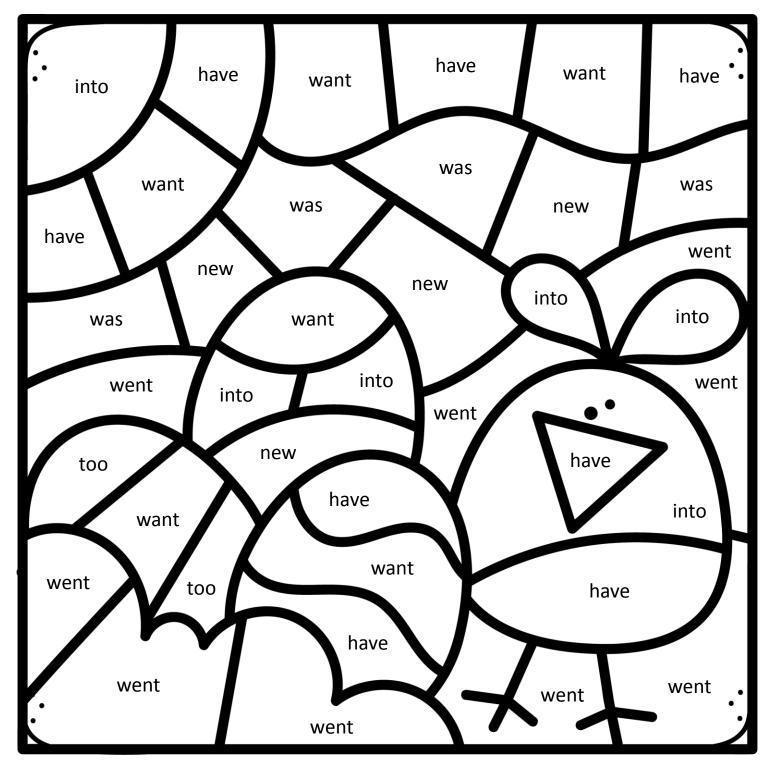
please – Yellow good – Green four - Purple say - Dark Blue



Directions: Color the picture according to the code.

went – Green was – Dark Blue have – Orange new – Light Blue


into — Yellow too — Purple want — Pink



Directions: Color the picture according to the code.

am - Brown that — Pink are - Light Green with - Orange ate - Light Blue soon - Yellow

saw – Dark Green will – Dark Blue



#### Thanks so much!

Thanks so much for downloading this resource from The Keeper of the Memories! I hope you love using it with your little kids as much as I loved creating it with mine!

#### Jerms of Use

This resource is for personal use only. You may download and print this file for use at home or in your classroom.

You may not copy, modify, reproduce, or share any part of this resource.

Please provide others with a link to <u>The Keeper of the Memories</u> so that they can purchase this resource for themselves.

Note: You may not upload this resource to any file sharing sites.

Fonts & Graphics

There are so many talented artists who create fonts & graphics. Here are some favorites that were used to create this resource.









